



Which do you think are the top five local environmental problems?

	finnish	hungarian	italian	lithuanian	spanish
Traffic	42	44	63	23	36
Noise	14	41	19	16	31
Air pollution	67	40	20	68	32
Dirty streets	19	55	45	18	43
Degradation of public buildings or vandalism	42	30	39	48	18
Excessive population or density of buildings	0	11	19	6	14
Quality of drinking water	17	11	19	11	15
Uncontrolled waste	36	42	27	29	10
Animal droppings	36	28	33	72	43
Excess of waste and lack of recycling	22	27	32	31	21
Lack of space for strolling and rest	28	30	23	30	6
Quality and maintenance of green and natural spaces	33	25	34	17	15
Dirt on beaches, sea shore, lake or river banks	56	13	9	46	26
Problems associated with industry	3	6	5	25	9
Degradation of agricultural areas	6	5	16	10	5
Contaminated soil	31	14	10	5	4
Damage to parks, forests or wildlife	14	30	17	29	15
Other			2	0	2





	finnish
Air pollution	67
Dirt on beaches, sea shore, lake or river banks	56
Traffic	42
Degradation of public buildings or vandalism	42
Uncontrolled waste	36
Animal droppings	36
Quality and maintenance of green and natural spaces	33
Contaminated soil	31
Lack of space for strolling and rest	28
Excess of waste and lack of recycling	22
Dirty streets	19
Quality of drinking water	17
Noise	14
Damage to parks, forests or wildlife	14
Degradation of agricultural areas	6
Problems associated with industry	3
Excessive population or density of buildings	0
Other	



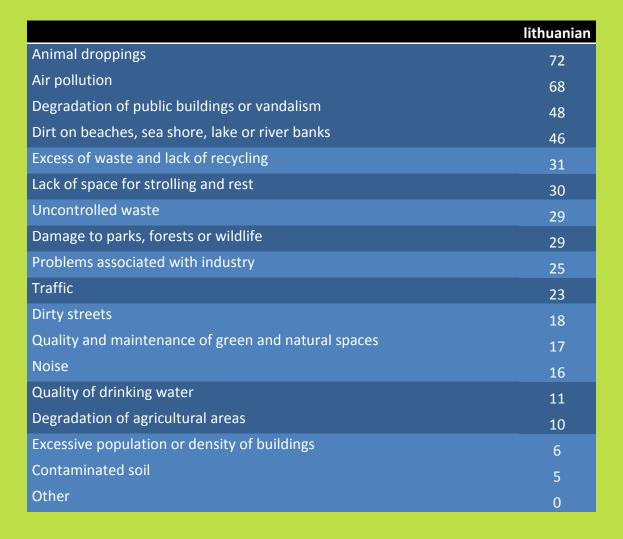


	hungarian
Dirty streets	55
Traffic	44
Uncontrolled waste	42
Noise	41
Air pollution	40
Degradation of public buildings or vandalism	30
Lack of space for strolling and rest	30
Damage to parks, forests or wildlife	30
Animal droppings	28
Excess of waste and lack of recycling	27
Quality and maintenance of green and natural spaces	25
Contaminated soil	14
Dirt on beaches, sea shore, lake or river banks	13
Excessive population or density of buildings	11
Quality of drinking water	11
Problems associated with industry	6
Degradation of agricultural areas	5
Other	







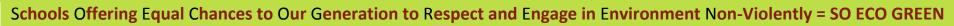






Oszlop1	spanish
Dirty streets	43
Animal droppings	43
Traffic	36
Air pollution	32
Noise	31
Dirt on beaches, sea shore, lake or river banks	26
Excess of waste and lack of recycling	21
Degradation of public buildings or vandalism	18
Quality of drinking water	15
Quality and maintenance of green and natural spaces	15
Damage to parks, forests or wildlife	15
Excessive population or density of buildings	14
Uncontrolled waste	10
Problems associated with industry	9
Lack of space for strolling and rest	6
Degradation of agricultural areas	5
Contaminated soil	4
Other	2





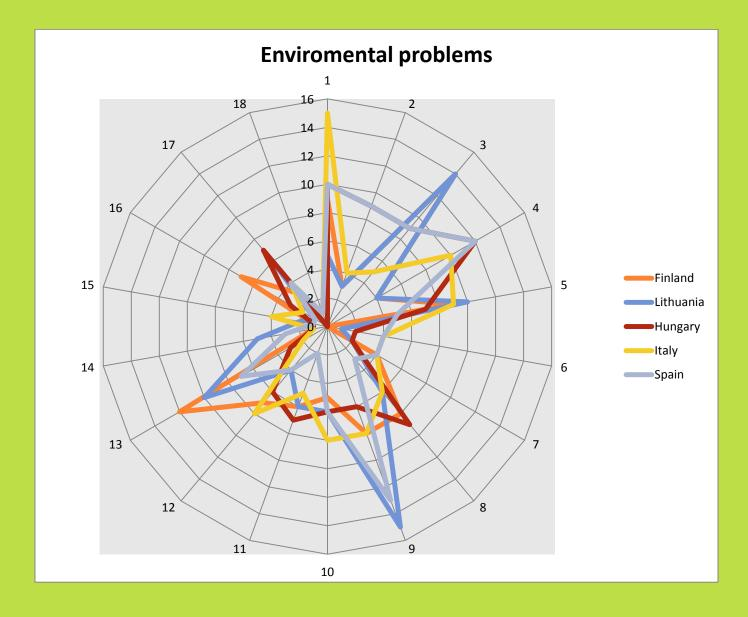
	т
	a
	-
	a
	Ţ.
	2
	b
	~
	6
	٠
	c
	_
	а
	-
-	S

	finnish	hungarian	italian	lithuanian	spanish
Traffic	1111	1111	111111		111
Noise		!!			!
Air pollution	11111	!		1111	!!
Dirty streets		11111	1111		111111
Degradation of public buildings or vandalism					
Excessive population or density of buildings					
Quality of drinking water			!!		
Uncontrolled waste	!	!!!			
Animal droppings	!		!	11111	1111
Excess of waste and lack of recycling				!	
Lack of space for strolling and rest					
Quality and maintenance of green and natural spaces					
Dirt on beaches, sea shore, lake or river banks	1111			- !!	
Problems associated with industry					
Degradation of agricultural areas	11		111	111	
Contaminated soil					
Damage to parks, forests or wildlife					
Other					


Traffic
Dirty streets
Air pollution
Animal droppings
Degradation of agricultural areas









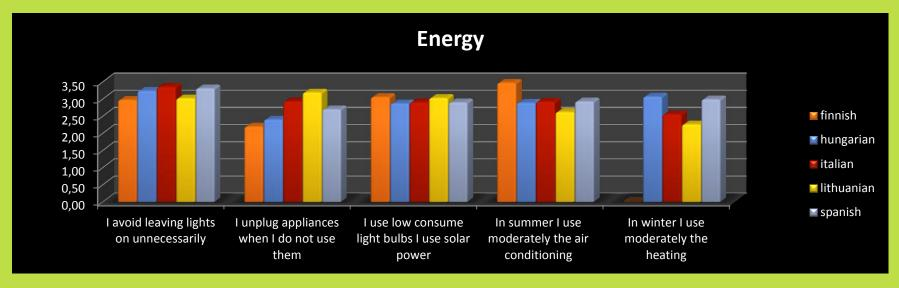


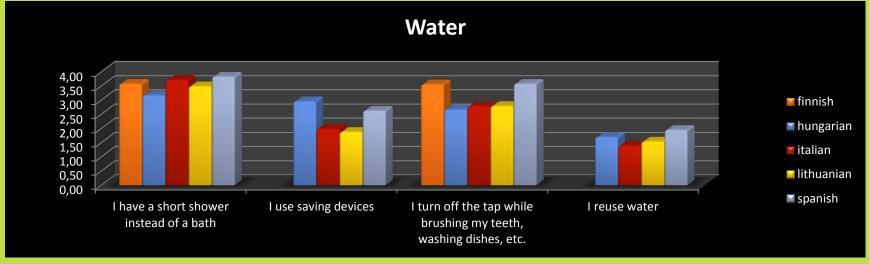


How often do you do the following conservation measures?

<u>Energy</u>	finnish	hungarian	italian	lithuanian	spanish
I avoid leaving lights on unnecessarily	2,97	3,24	3,35	3,02	3,31
I unplug appliances when I do not use them	2,19	2,40	2,93	3,19	2,7
I use low consume light bulbs I use solar power	3,06	2,87	2,9	3,03	2,9
In summer I use moderately the air conditioning	3,47	2,89	2,92	2,62	2,93
In winter I use moderately the heating	3,44	3,07	2,55	2,26	2,99
<u>Water</u>					
I have a short shower instead of a bath	3,58	3,17	3,71	3,49	3,83
I use saving devices		2,96	1,99	1,88	2,63
I turn off the tap while brushing my teeth, washing dishes, etc.	3,56	2,67	2,78	2,79	3,58
I reuse water		1,70	1,39	1,54	1,95
<u>Mobility</u>					
I walk	2,42	2,80	2,84	3,05	3,1
I ride a bike, roller skate or skateboard	2,64	1,90	1,62	2,34	1,88
I go by car	2,61	2,01	3,13	2,54	2,38
I use public transport	1,72	3,50	2,78	2,01	3,01
I share with others the car	1,97	2,98	2,19	2,77	2,23
Recycling, waste and consumption					
I throw waste in containers	3,92	2,71	3,83	3,81	3,62
I do selective separation of waste at home (glass, paper, plastics, batteries, etc)	3,58	2,67	3,06	1,92	2,86
I use recycled paper and/or buy recycled items in flea markets	2,78	2,16	1,73	1,99	2,05
I avoid buying packaged products	2,31	1,96	2,01	1,73	1,86
I take bags or a basket with me to avoid consumption of plastic bags	2,69	2,13	3,1	3,08	3,37
I buy organic products that do not deplete resources	2,11	1,56	2,1	2,32	2,06
Environmental Education					
I am informed on environmental issues	2,72	2,87	3,22	2,72	2,22
I assume the behaviour to protect Nature	2,94	2,97	2,99	3,4	2,61
I am a member of a nature, hiking or environmentalist association	1,47	1,31	1,29	1,27	1,53
I tell the municipality if I see environmental aggressions or problems	2,22	1,43	1,58	1,33	1,2



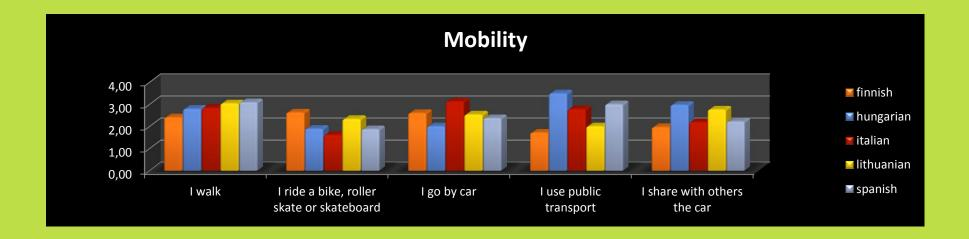








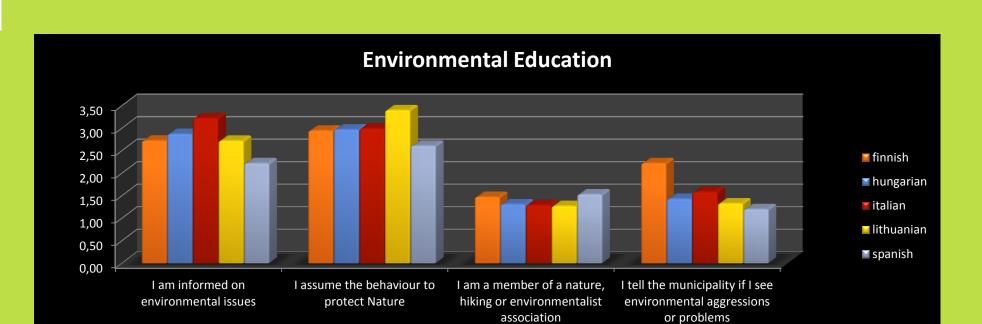
















So eco greei

Which do you think are the five most important socio-economic problems of your municipality?

	finnish	hungarian	italian	lithuanian	spanish
Few training opportunities for adults	32	28	21	22	13
Few future possibilities for the youth	116	62	75	80	49
Lack of extracurricular activities for children and teenagers	41	26	35	28	9
Inadequate public services and facilities	23	22	48	16	24
Bad communications	11	20	32	8	3
Problems in the integration of immigrants	10	27	12	7	17
Unemployment	106	56	44	73	59
Social isolation, loneliness, poverty or homeless	51	32	8	35	29
Insufficient salaries or pensions	113	69	24	78	42
Problems to access housing	34	15	51	23	18
Difficulties to take care of or to integrate people with disabilities	16	4	11	11	11
Depopulation, loss of inhabitants	39	6	5	27	3
Disappearance of local shops and small business	37	36	43	26	31
Low birth rate and aging population	27	15	24	19	8
Security problems	58	46	22	40	23
Balancing work and family life	21	27	9	14	10
Other		0			1





	finnish
Few future possibilities for the youth	116
Insufficient salaries or pensions	113
Unemployment	106
Security problems	58
Social isolation, loneliness, poverty or homeless	51
Lack of extracurricular activities for children and teenagers	41
Depopulation, loss of inhabitants	39
Disappearance of local shops and small business	37
Problems to access housing	34
Few training opportunities for adults	32
Low birth rate and aging population	27
Inadequate public services and facilities	23
Balancing work and family life	21
Difficulties to take care of or to integrate people with disabilities	16
Bad communications	11
Problems in the integration of immigrants	10
Other	





	hungarian
Insufficient salaries or pensions	69
Few future possibilities for the youth	62
Unemployment	56
Security problems	46
Disappearance of local shops and small business	36
Social isolation, loneliness, poverty or homeless	32
Few training opportunities for adults	28
Problems in the integration of immigrants	27
Balancing work and family life	27
Lack of extracurricular activities for children and teenagers	26
Inadequate public services and facilities	22
Bad communications	20
Problems to access housing	15
Low birth rate and aging population	15
Depopulation, loss of inhabitants	6
Difficulties to take care of or to integrate people with disabilities	4
Other	0





	italian
Few future possibilities for the youth	75
Problems to access housing	51
Inadequate public services and facilities	48
Unemployment	44
Disappearance of local shops and small business	43
Lack of extracurricular activities for children and teenagers	35
Bad communications	32
Insufficient salaries or pensions	24
Low birth rate and aging population	24
Security problems	22
Few training opportunities for adults	21
Problems in the integration of immigrants	12
Difficulties to take care of or to integrate people with disabilities	11
Balancing work and family life	9
Social isolation, loneliness, poverty or homeless	8
Depopulation, loss of inhabitants	5
Other	





	lithuanian
Few future possibilities for the youth	80
Insufficient salaries or pensions	78
Unemployment	73
Security problems	40
Social isolation, loneliness, poverty or homeless	35
Lack of extracurricular activities for children and teenagers	28
Depopulation, loss of inhabitants	27
Disappearance of local shops and small business	26
Problems to access housing	23
Few training opportunities for adults	22
Low birth rate and aging population	19
Inadequate public services and facilities	16
Balancing work and family life	14
Difficulties to take care of or to integrate people with disabilities	11
Bad communications	8
Problems in the integration of immigrants	7
Other	





	spanish
Unemployment	59
Few future possibilities for the youth	49
Insufficient salaries or pensions	42
Disappearance of local shops and small business	31
Social isolation, loneliness, poverty or homeless	29
Inadequate public services and facilities	24
Security problems	23
Problems to access housing	18
Problems in the integration of immigrants	17
Few training opportunities for adults	13
Difficulties to take care of or to integrate people with disabilities	11
Balancing work and family life	10
Lack of extracurricular activities for children and teenagers	9
Low birth rate and aging population	8
Bad communications	3
Depopulation, loss of inhabitants	3
Other	1







	finnish	hungarian	italian	lithuanian	spanish
Few training opportunities for adults					
Few future possibilities for the youth	11111	1111	11111	11111	1111
Lack of extracurricular activities for children and teenagers					
Inadequate public services and facilities			111		
Bad communications					
Problems in the integration of immigrants					
Unemployment	111	111	11	111	11111
Social isolation, loneliness, poverty or homeless	1			1	!
Insufficient salaries or pensions	1111	11111		1111	111
Problems to access housing			1111		
Difficulties to take care of or to integrate people with disabilities					
Depopulation, loss of inhabitants					
Disappearance of local shops and small business		!	!		!!
Low birth rate and aging population					
Security problems	11	!!		!!	
Balancing work and family life					

Few future possibilities for the youth

Unemployment

Insufficient salaries or pensions

Security problems

Disappearance of local shops and small business



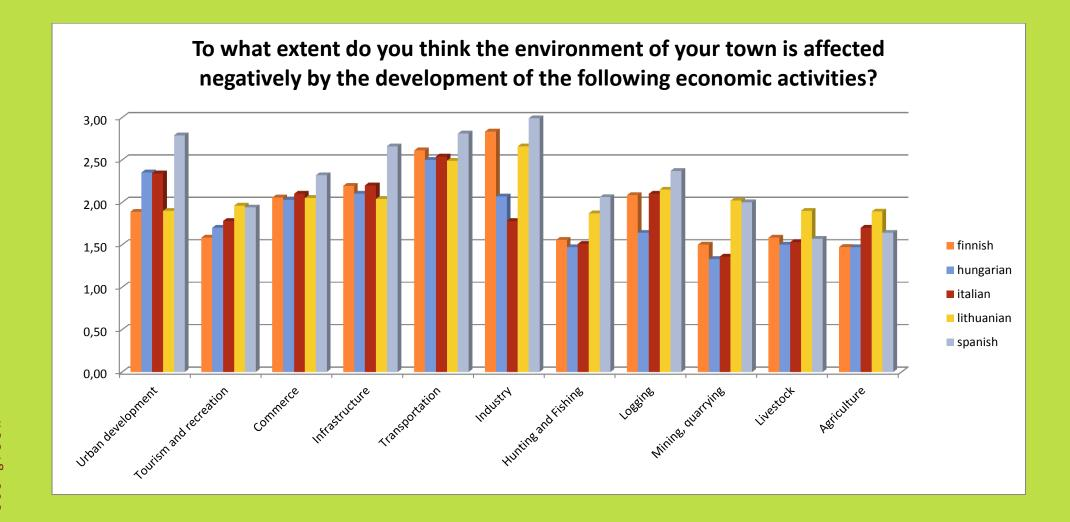


To what extent do you think the environment of your town is affected negatively by the development of the following economic activities?

Oszlop1	finnish	hungarian	italian	lithuanian	spanish
Urban development	1,89	2,35	2,34	1,9	2,79
Tourism and recreation	1,58	1,7	1,78	1,96	1,94
Commerce	2,06	2,03	2,1	2,05	2,32
Infrastructure	2,19	2,1	2,2	2,04	2,66
Transportation	2,61	2,5	2,54	2,49	2,81
Industry	2,83	2,07	1,78	2,66	2,99
Hunting and Fishing	1,56	1,47	1,51	1,87	2,06
Logging	2,08	1,64	2,1	2,15	2,37
Mining, quarrying	1,50	1,33	1,36	2,02	2
Livestock	1,58	1,5	1,53	1,9	1,57
Agriculture	1,47	1,47	1,7	1,89	1,64











Assess the quality of the following services and facilities

	finnish	hungarian	italian	lithuanian	spanish
Activities for the elderly	2.81	2.12	1.98	2.06	3
Activities and meeting places for young people	3.25	2.29	1.57	1.82	2.43
Social services	2.69	2.16	2	2.3	2.57
Health services	2.67	2.24	1.96	2.33	2.64
Educational services	3.11	2.37		2.66	3.02
Drinking water	2.14	2.74	2.85	2.89	3.04
Sewers and sewerage	1.89	2.58	2.6	2.54	2.84
Power supply	2.11	3.25	2.9	2.95	3.19
Public transport	3.19	2.49	1.86	2.53	3.34
Parking spaces	2.69	2.41	1.88	2.16	2.43
Cleaning of streets	3.14	2.11	2.02	2.47	2.55
Waste collection	2.00	2.57	2.27	2.4	2.74
Waste selective collection to recycle	1.86	2.39	2.33	2.02	2.58
Street lighting	2.14	2.79	2.34	2.4	2.75
Paving of streets	3.31	1.95	1.7	2.26	2.83
Sidewalks and pedestrian areas	2.89	2.06	2.09	2.51	2.83
Public safety	2.28	2.19	2.18	2.15	2.47
Cultural offer	2.81	2.43	1.95	2.19	2.32
Accessibility for disabled	2.81	2.13	1.8	1.89	2.28
Shops	3.17	2.89	2.38	2.59	2.81
Leisure and tourism infrastructure	3.06	2.44	1.96	1.92	2.11
Social housing	2.11	2.03	2.09	2.19	2.14
Parks and gardens	2.11	2.31	2.48	2.35	3.05
Historical and cultural heritage protection	2.14	2.54	2.31	2.36	2.53
Bike lanes	2.47	2.21	1.38	3.58	2.66
Roads and footpaths	3.11	2.27	1.95	3	2.51
Mobile telephone coverage	1.83	3.13	2.62	3.12	3.37















